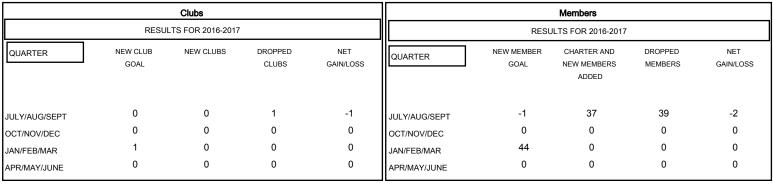


MONTHLY MEMBERSHIP PROGRESS REPORT

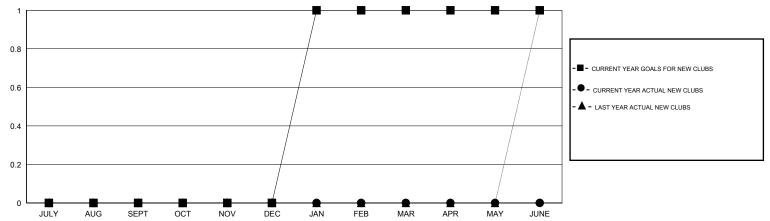
District 2 S1

Results as of: 8/31/2016

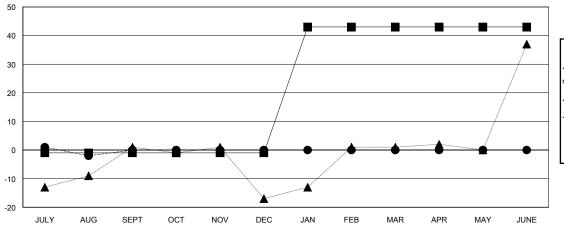
GMT: HAL GRIFFIN LOCATION TEXAS GMT CA 1



GOALS AND ACTUAL NEW CLUBS CUMULATIVE



GOALS AND ACTUAL MEMBERS CUMULATIVE



-=-	CURRENT YEAR GOALS FOR N	EW
мемв	ERS	

CURRENT YEAR ACTUAL MEMBERS

- ▲ - LAST YEAR ACTUAL MEMBERS

DROPPED CLUBS: 1		15 CLUBS OF 54 ADDED 1 OR MORE NEW MEMBERS	GENDER DISTRIBUT MALE FEMALE	TION 1,295 (73.04%) 478 (26.96%)
DROPPED MEMBERS			FEWALE	170 (20.0070)
DECEASED CLUB CANCELLED OTHER	2 0 37	CLICK HERE FOR HEALTH ASSESSMENT DATA	FAMILY UNIT MEMBERS HEAD OF HOUSEHOLD	
TOTAL	39		NON-HEAD OF HOUSEHOLD)

246121125